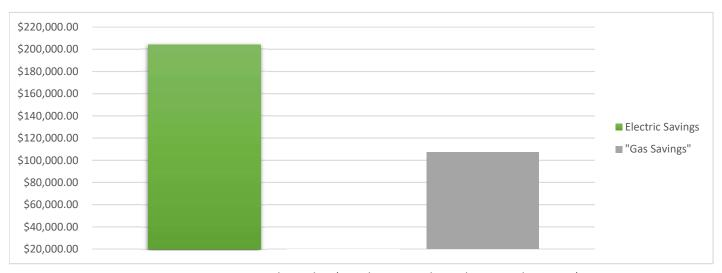
855 Grandview Avenue, 3rd Floor, Columbus, Ohio 43215 Phone (614) 443-1178 Fax (614) 443-1594



Ross County Energy Project

Energy Performance Report - September 2017



Year to Date Savings by Utility (October 2014 through September 2017)

GRAND TOTAL SAVINGS

\$ 460,064.01



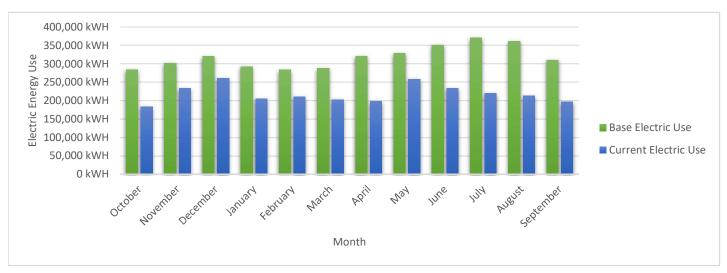


Figure 1: Electric Use by Month

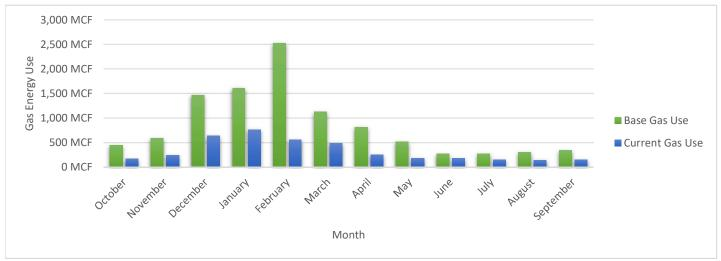


Figure 2: Gas Use by Month

855 Grandview Avenue, 3rd Floor, Columbus, Ohio 43215 Phone (614) 443-1178 Fax (614) 443-1594



Table 1: Savings for this month by building and utility

	_		 	
Building		Electric	Gas	Total
Service Center	\$	5,648.00	\$ 27.52	\$ 5,675.52
Courthouse	\$	1,113.60	\$ 1,285.61	\$ 2,399.21
Law Enforcement	\$	1,670.40	\$ 1,182.84	\$ 2,853.24
Paint Street1	\$	(118.75)	\$ (1.28)	\$ (120.03)
Paint Street2	\$	(70.28)	\$ -	\$ (70.28)
Second Street	\$	896.00	\$ -	\$ 896.00
Month Total	\$	9,138.97	\$ 2,494.69	\$ 11,633.66

Table 2: Total savings by building for current year

10/1/2016 - 9/1/2017	Total Yearly Savings			
Service Center	\$ 46,797.30			
Courthouse	\$ 45,094.23			
Law Enforcement	\$ 51,072.27			
Paint Street1	\$ 867.39			
Paint Street2	\$ 979.61			
Second Street	\$ 9,994.82			
Year Total	\$ 154,805.63			

Table 3: Total savings by building since project completion

	0 1 1 1
Since October 2014	Total Project Savings
Service Center	\$ 135,912.09
Courthouse	\$ 133,421.35
Law Enforcement	\$ 159,373.30
Paint Street1	\$ 1,183.33
Paint Street2	\$ 2,010.85
Second Street	\$ 28,163.08
Project Total	\$ 460,064.01

855 Grandview Avenue, 3rd Floor, Columbus, Ohio 43215 Phone (614) 443-1178 Fax (614) 443-1594



Table 4: Electrical totals comparison for current month

Building	Base Year	First Year	Second Year		
	(kWh)	(kWh)	(kWh)		
Service Center	108,600	69,400	38,000		
Courthouse	69,840	54,480	55,920		
Law Enforcement	104,760	81,720	83,880		
Paint Street1	2,200	3,840	3,800		
Paint Street2	4,000	4,840	5,120		
Second Street	21,080	9,400	9,880		
County Total	310,480	223,680	196,600		

Table 5: Gas totals comparison for current month

- action of the control of the contr				
Building	Base Year	First Year	Second Year	
	(MCF)	(MCF)	(MCF)	
Service Center	4.4	2.7	0.1	
Courthouse	10.1	1.5	0.8	
Law Enforcement	327.2	163.5	151.5	
Paint Street1	0.4	0.0	0.6	
Paint Street2	-	-	-	
Second Street	0.1	0.0	0.1	
County Total	342.2	167.7	153.1	

10 11/24/2017